



ABN 32 053 909 470

T: +61 2 6542 9500 F: +61 2 6542 9599

bengalla.com.au

Bengalla Mine

Environment Protection Licence 6538 Monthly Monitoring Data Summary

February 2023

Operator, for and on behalf of Bengalla Joint Venture, an unincorporated joint venture between: New Hope Bengalla Pty Ltd, Taipower Bengalla Pty Limited.





T: +61 2 6542 9500 F: +61 2 6542 9599

ABN 32 053 909 470

bengalla.com.au

Contents

| 1. | INTRODUCTION | . 3 |
|----|---------------|-----|
| 2. | AIR QUALITY | . 4 |
| 3. | SURFACE WATER | . 6 |
| 4. | NOISE | . 8 |
| 5. | BLASTING | 10 |

Tables

| Table 1. PM10 Monitoring Summary | 5 |
|--|----|
| Table 2: Effluent Quality Monitoring – EPA25 | 7 |
| Table 3 Noise – Bengalla Only ¹ LAeq (15 minute) Monitoring Summary | 9 |
| Table 4: Blast Overpressure Monitoring Summary | 11 |
| Table 5: Blast Vibration Monitoring Summary | 11 |



ABN 32 053 909 470

T: +61 2 6542 9500 F: +61 2 6542 9599

bengalla.com.au

1. INTRODUCTION

BENGALLA

Environmental Protection Licence (EPL) holders are required under the *Protection of the Environment Operations Act 1997* to make publicly available their monitoring results for those parameters specified in the EPL. This document has been prepared to satisfy this requirement.

Bengalla Mining Company Pty Limited's (BMC) operations are conducted in accordance with EPL 6538. The licence details are as follows:

| License Holder: | Bengalla Mining Company Pty Limited |
|-----------------------|--|
| Licence Number: | 6538 |
| Premises: | Bengalla Mine |
| | Bengalla Road via |
| | Muswellbrook NSW 2333 |
| Access to Licence: | http://www.epa.nsw.gov.au/prpoeoapp/Detail.aspx?instid=6538&id=6538& option=licence&searchrange=licence⦥=POEO licence&prp=no&status=Issued |
| Monitoring Locations: | See main text and Appendix A and B. |

This document provides a summary of environmental monitoring data sampled as prescribed by EPL 6538 for February 2023 (Reporting Period). Monitoring data provided is as follows:

- Air quality, particulate matter less than 10 microns (PM₁₀);
- Surface water, including discharge mine water and effluent water;
- Noise; and
- Blast vibration and overpressure.





ABN 32 053 909 470

T: +61 2 6542 9500 F: +61 2 6542 9599

bengalla.com.au

2. AIR QUALITY

Under EPL 6538 BMC is required to continuously record the average PM_{10} concentration at EPA Monitoring Points 22, 23 and 24 at intervals of 10 minutes. As per Condition M2.2, BMC commenced monitoring at these EPA Monitoring Points on 31 August 2017.

PM₁₀ data for the Reporting Period is provided in **Table 1**.

2.1 Particulate Matter less than 10 Microns

| Pollutant: | PM ₁₀ |
|---|------------------------------------|
| Unit of measure: | Micrograms per cubic metre (µg/m3) |
| Monitoring location: | See Table 1 and Appendix A. |
| Monitoring frequency required by licence: | 10-minute intervals |
| Sampled: | 01/02/2023 - 28/02/2023 |



ABN 32 053 909 470

T: +61 2 6542 9500 F: +61 2 6542 9599

bengalla.com.au

Table 1. PM10 Monitoring Summary

| Sampling point | | No. of samples required by licence | No. of samples collected and analysed | Minimum sample value | Maximum sample value | Monthly mean of sample |
|----------------|---|---|---|----------------------------|----------------------------|------------------------------|
| EPA22 | Lumeah Dairy, Bengalla Road, Muswellbrook | 4032 | 4032 | 0 | 55.7 | 9.6 |
| EPA23 | Wybong Road (East), Muswellbrook | EPA23 was removed from EPL6538 on 28/2/2023 as per Notice of Variation of Licence 1626170. | | | | |
| EPA24 | Wybong Road (West), Muswellbrook | 4032 | 4029 | 0 | 75.5 | 9.8 |

(Table 1 represents total impact (ie incremental increase in concentration due to the development plus background concentrations due to other sources))



ABN 32 053 909 470

T: +61 2 6542 9500 F: +61 2 6542 9599

bengalla.com.au

3. SURFACE WATER

3.1 Discharge Monitoring

BMC participates in the Hunter River Salinity Trading Scheme (**HRSTS**). In accordance with EPL 6538, BMC maintains two monitoring locations to measure concentration, volume and mass of mine water discharges (see **Appendix B**).

| 3.1.1 Volume | |
|--|--|
| Pollutant: | Mine water |
| Unit of measure: | Mega litres per day (ML/day) |
| Monitoring location: | EPA26 – Outlet pipe from 700 ML HRSTS storage dam. |
| Monitoring frequency required by licence: | Continuous during all discharge events. |
| Volume/mass limit: | 200 ML/day |
| Sampled: | Not applicable. During the Reporting Period, Bengalla did not discharge any mine water under the HRSTS |
| | |
| 3.1.2 Conductivity | |
| Pollutant: | Conductivity |
| Unit of measure: | Microsiemens per centimetre (µS/cm) |
| Monitoring location: | EPA26 – Outlet pipe from 700 ML HRSTS storage dam. |
| Monitoring frequency required by licence: | Continuous during all discharge events (EPA26) |
| Sampled: | Not applicable. During the Reporting Period, Bengalla did not discharge any mine water under the HRSTS |

Operator, for and on behalf of Bengalla Joint Venture, an unincorporated joint venture between: New Hope Bengalla Pty Ltd, Taipower Bengalla Pty Limited.



ABN 32 053 909 470

T: +61 2 6542 9500 F: +61 2 6542 9599

bengalla.com.au

| 3.1.3 Total suspended solids and pH Pollutants: | pH and Total Suspended Solids (TSS) |
|--|--|
| Unit of measure: | pH and Milligrams per litre (mg/L) |
| Monitoring location: | EPA26 – Outlet pipe from 700 ML HRSTS storage dam. |
| Monitoring frequency required by licence: | Daily during all discharge events |
| pH limit: | 6.5 – 9.5 (100 th percentile) |
| TSS limit: | 120 (100 th percentile) |
| Sampled: | Not applicable. During the Reporting Period, Bengalla did not discharge any mine water under the HRSTS |

3.2 Effluent Quality Monitoring

Under EPL 6538 BMC is required to take quarterly grab samples from effluent quality monitoring point EPA25.

| Pollutants: | Faecal Coliforms and pH |
|---|---|
| Unit of measure: | Colony Forming Units (CFU) per 100 millilitres (CFU/100mL) and pH |
| Monitoring location: | EPA25 – See Appendix B. |
| Monitoring frequency required by licence: | Quarterly |

Sampled:

Refer Table 2

Table 2: Effluent Quality Monitoring – EPA25

| Sample Date | Faecal Coliforms (cols/100ML) | рН |
|----------------|-------------------------------------|-----|
| | (COIS/TOUIVIL) | |
| 7/2/2023 | <91 | 6.7 |

Operator, for and on behalf of Bengalla Joint Venture, an unincorporated joint venture between: New Hope Bengalla Pty Ltd, Taipower Bengalla Pty Limited.



ABN 32 053 909 470

T: +61 2 6542 9500 F: +61 2 6542 9599

bengalla.com.au

4. NOISE

In accordance with EPL 6538, BMC undertakes compliance attended noise monitoring for 15minutes once per calendar month during the night period (10 pm to 7 am) at three locations representative of the nearest private receivers.

Noise monitoring data for the Reporting Period is provided in Table 3.

| Pollutant: | Noise – Bengalla Only |
|---|-----------------------------|
| Unit of measure: | LAeq (15 minute) |
| Monitoring locations: | See Table 3 and Appendix C. |
| Monitoring frequency required by licence: | Monthly |
| EPA7/AN01 limit: | 35 dB(A) |
| EPA9/AN04 limit: | 35 dB(A) |
| EPA8/AN03 limit: | 40 dB(A) |
| Sampled: | 27 February 2023 |



ABN 32 053 909 470

T: +61 2 6542 9500 F: +61 2 6542 9599

bengalla.com.au

Table 3 Noise – Bengalla Only¹ LAeq (15 minute) Monitoring Summary

| Sampling point | No. of samples required by licence | No. of samples taken and analysed | Sample Date | Sample Time | Measured value (dB(A)) |
|----------------|---|--|-------------|---------------|---------------------------|
| EPA07/AN01 | 1 | 1 | 27/2/23 | 00:07 - 00:22 | 23 |
| EPA08/AN03 | 1 | 1 | 27/2/23 | 00:42 - 00:57 | 29 |
| EPA09/AN04 | 1 | 1 | 27/2/23 | 01:20 – 01:35 | 36#2 |

Note:

IA - Inaudible. When there was no noise from the source of interest (Bengalla Mine) audible at the monitoring location.

1. LAeq,15minute operational noise levels for Bengalla in the absence of all other noise sources.

2. As per Bridges Acoustic Report Bengalla Mine noise contribution was within relevant noise criteria or no more than 2 dBA above relevant criteria at all three monitoring locations.



ABN 32 053 909 470

T: +61 2 6542 9500 F: +61 2 6542 9599

bengalla.com.au

5. BLASTING

In accordance with EPL 6538, BMC maintains three blast monitors on private (non-mine owned) land to measure air-blast overpressure and ground vibration for all blast events undertaken at Bengalla.

The blast overpressure and ground vibration data for the Reporting Period is provided in Tables 4 and 5.

| Pollutant: | Air blast overpressure & ground vibration peak particle velocity |
|--|---|
| Unit of measure: | dB (Lin Peak) and millimetres per second (mm/s) |
| Monitoring locations: | See Table 4, Table 5 and Appendix C. |
| Monitoring frequency required by licence: | All blasts |
| Overpressure limits: | a) 115 linear decibels (dB(L)) for more than 5% of the total number of blasts carried out on the premises within the 12 months annual reporting period; and |
| | b) 120 dB(L) at any time |
| Ground vibration limits: | a) exceed 5 millimetres/second (mm/s) for more than 5% of the total number of blasts carried out on the premises within the 12 months annual reporting period; and |
| | b) 10mm/s at any time |
| Sampled: | 01/02/2023 – 28/02/2023 |



Bengalla Mining Company Pty Limited

| ABN 32 053 909 470 | bengalla.com.au |
|----------------------------------|--------------------|
| Muswellbrook NSW 2333 Australia | F: +61 2 6542 9599 |
| Bengalla Road (Locked Mailbag 5) | T: +61 2 6542 9500 |

Table 4: Blast Overpressure Monitoring Summary

| Sampling point | Pollutant | Unit of measure | No. of samples required by licence | No. of samples collected and analysed | Minimum value | Maximum value | Mean of samples |
|----------------|--------------|-----------------|--|---|---------------|---------------|-----------------|
| BLK (EPA20) | Overpressure | dB(L) | All blast events | 14 | 88.9 | 108.8 | 96.8 |
| SCH (EPA19) | Overpressure | dB(L) | All blast events | 14 | 88.3 | 109.5 | 96.36 |
| MRE (EPA12) | Overpressure | dB(L) | All blast events | 14 | 91.7 | 110.9 | 102.9 |

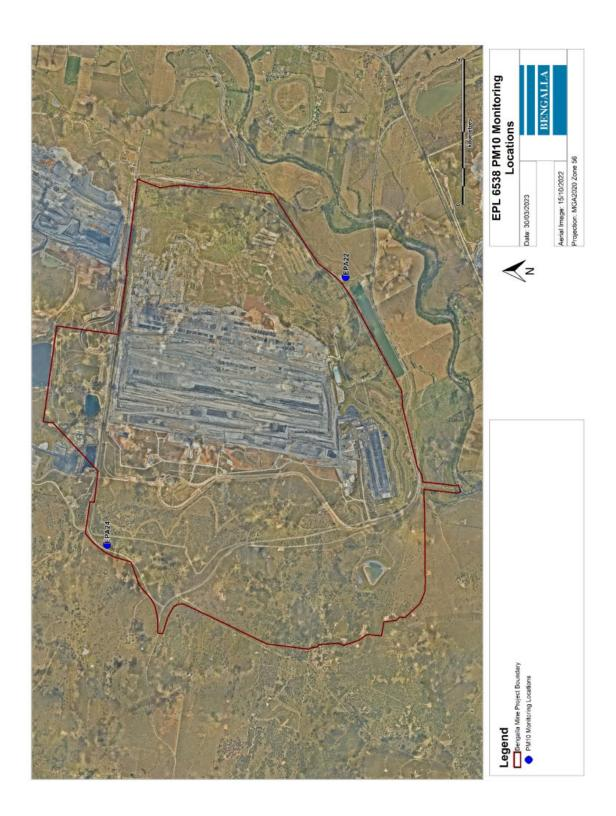
Table 5: Blast Vibration Monitoring Summary

| Sampling point | Pollutant | Unit of measure | No. of samples required by licence | No. of samples collected and analysed | Minimum value | Maximum value | Mean of samples |
|----------------|------------------|-----------------|--|---|---------------|---------------|--------------------|
| BLK (EPA20) | Ground vibration | mm/s | All blast events | 14 | 0.02 | 0.33 | 0.12 |
| SCH (EPA19) | Ground vibration | mm/s | All blast events | 14 | 0.01 | 0.17 | 0.06 |
| MRE (EPA12) | Ground vibration | mm/s | All blast events | 14 | 0.22 | 3.47 | 1.24 |

Operator, for and on behalf of Bengalla Joint Venture, an unincorporated joint venture between: New Hope Bengalla Pty Ltd, Taipower Bengalla Pty Limited.

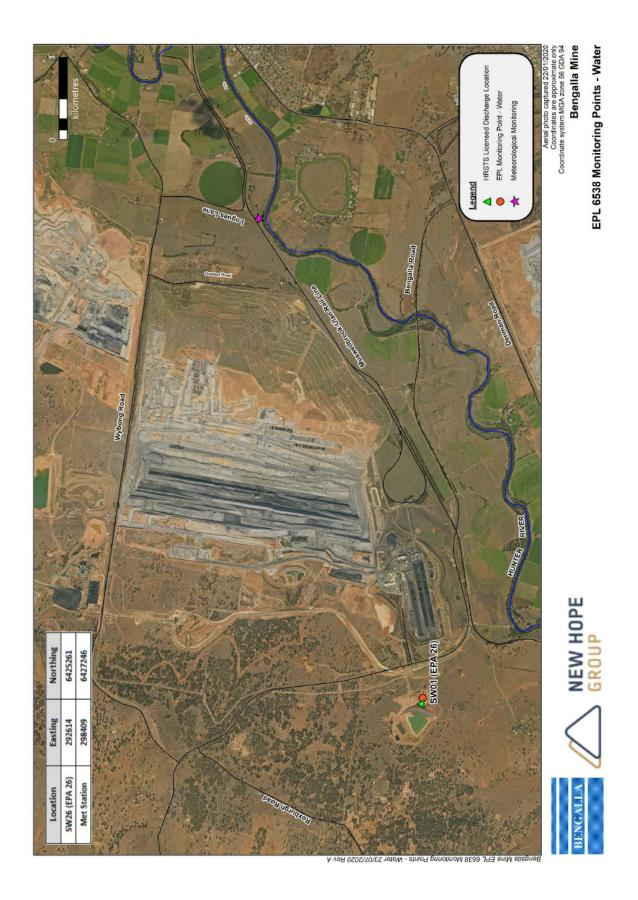
Appendix A

EPL 6538 Particulate Matter Monitoring Locations



Appendix B

EPL 6538 Surface Water Monitoring Locations



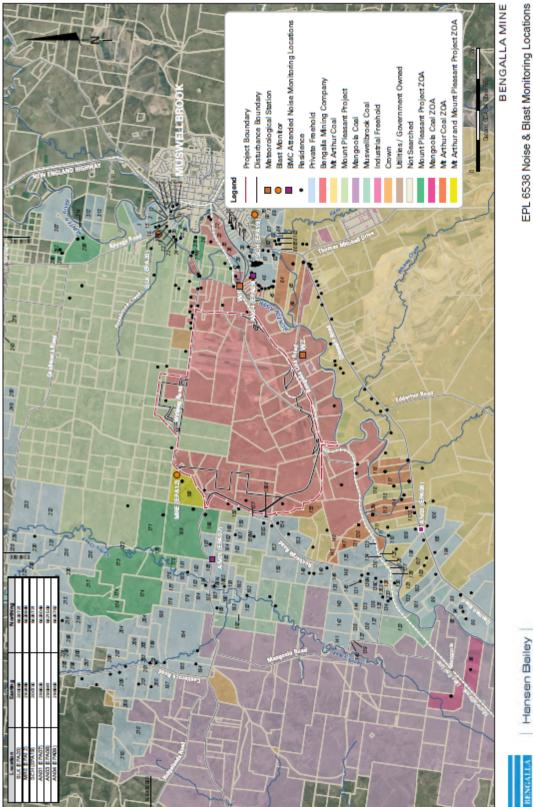


EPL 6538 Effluent Quality Monitoring Location

eare-liut ontho 826pm#eebp 810ST03S mo02 W2MeniMeliepne8 88SE6LR99

Appendix C

EPL 6538 Noise and Blast Monitoring Locations



8105.00.00 noisee/lales/- zhowtel/princine/it stauss/ esmilipm 3.alligne 8.138541.753.A.1142458884

